# MICHELIN

ANAKEE ROAD

**ON-ROAD TIRE** SPECIFICALLY **DESIGNED FOR ADVENTURE TOURING MOTORCYCLES** 



# **OPTIMIZED WET GRIP FOR CONFIDENT RIDING<sup>1</sup>**

Ride confidently and feel connected to the road in wet conditions.<sup>1</sup>

# **EXTENDED EXPLORATION FOR** ADVENTURE TOURING RIDERS

Take your road adventure the extra mile with a long-lasting center tread compound.

# **RELIABLE ON-ROAD STABILITY**

Built for stability in all conditions, giving you a more confident ride.

63306

42384

31420





Vendor P/N	Dimensions	Tube
72703	90/90-21 54V	TL/TT
59102	110/80 R 19 59V	TL/TT
46604	120/70 R 19 60V	TL/TT
74827	120/70 ZR 19 60W	TI /TT



150/70

150/70

170/60 ZR 17 72V

~ ~
Tube
TL/TT
TL/TT

# **MICHELIN** ROAD 6

**LEGENDARY PERFORMANCE...** IMPROVED! 1,2



#### **INCREASED WET GRIP!**1

15% more grip than the Michelin Road 5 tire in wet conditions thanks to 100% Michelin Silica Technology™ tread compounds and a new tread pattern featuring Michelin Water Evergrip Technology™.1

## **RIDE EVEN LONGER!2**

The Michelin Road 6 tire delivers 10% longer tread life compared to the previous generation.2

# **DEDICATION TO INNOVATION**

The Michelin Road 6 tire typifies two decades of ongoing innovations and Michelin Technologies from our highest level of expertise.

# INCREASED CORNERING STABILITY

Michelin 2CT+ Technology<sup>™</sup>, which has been standard on the rear tire, is now applied to the front tire for better rigidity at lean, and more stability when cornering, especially under strong acceleration or heavy braking, compared to the previous generation.


















Vendor P/N	Dimensions	Tube
29710	110/80 ZR 19 (59W)	TL
50551	120/70 ZR 19 (60W)	TL

MICHELIN **ARAMID SHIELD** 

Vendor P/N	Dimensions	Tube
28559	150/70 ZR 17 (69W)	TL
25255	170/60 ZR 17 (72W)	TL

(1) Based on internal lap time testing conducted in 2020 in Fontange, France on wet surfaces using a 2018 SUZUKI 1250 Bandit S fitted with 120/70 ZR 17 front and 180/55 ZR17 rear tires comparing Michelin Road 6 and Michelin Road 5 tires. Actual results may vary. | (2) Based on external wear testing conducted in 2020 by Dekra in France using a 2014 BMW K1300R fitted with 120/70 ZR 11 front and 180/55 ZR17 rear tires comparing weight loss of Michelin Road 6 and Michelin Road 5 tires after 2500 miles. Actual results may vary.





# **MICHELIN** ANAKEE WILD

**GET OFF THE BEATEN TRACK** 



## STABILITY AND COMFORT

Stability and rider comfort come together thanks to radial technology, available for the first time on a knobbly tire range.

# **EXCELLENT ON-ROAD HANDLING** AND OFF-ROAD TRACTION

The innovative shoulder-to-shoulder design and construction of the tread offers precise on-road handling and amazing traction to climb out of off-road ruts.

# SUPERIOR TRACTION ON SOFT TERRAIN

The alignment of the scoop-shaped staggered tread blocks offer stability and traction on soft terrain and in all conditions.

## LONG-LASTING DURABILITY

Resistant to damage and high temperatures due to optimized tread depth and new compound.



Vendor P/N	Dimensions	Tube
75639	80/90-21 485	TT
58061	90/90-21 54R	TL/TT
19143	110/80 R 19 59R	TL/TT
49369	120/70 R 19 60R	TL/TT



Vendor P/N	Dimensions	Tube
84036	110/80-18 585	TT
01594	120/80-18 625	TT
14803	130/80-17 65R	TL/TT
28092	130/80-18 665	TT
04578	140/80-17 69R	TL/TT
32077	140/80-18 70R	TL/TT
10749	150/70 R 17 69R	TL/TT
04268	150/70 R 18 70R	TL/TT
98314	170/60 R 17 72R	TL/TT



# MICHELIN ANAKEE ADVENTURE

**CONFIDENCE ON ANY ADVENTURE!** 



MICHELIN

Hard Compound

TL/TT

TL/TT

Soft Compound

#### TREMENDOUS WET GRIP

New silica tread compounds provide tremendous wet grip for added confidence on slippery wet roads.

# A NEW LEVEL OF STABILITY

Michelin Bridge Block Technology™ introduced on Michelin Anakee Wild tires combined with Michelin 2CT+ Technology<sup>™</sup> in the rear tire provides a new level of on-road stability.


#### PRECISE HANDLING AND LONGEVITY

The optimized profile, all-new tread pattern, and Michelin 2CT and 2CT+ compounds are designed to provide precise handling and long-lasting performance.

# **CONFIDENT OFF-ROAD TRACTION**

The fully grooved geometric tread pattern is designed to deliver uncompromising traction off-road.



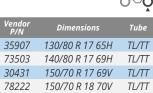








Vena P/N	lor V	Dimens	sions	Tube
613	97	90/90-2	1 54V	TL/TT
085	68	100/90-	19 57V	TL/TT
457	65	110/80 R	18 58V	TL/TT
129.	38	110/80 R	19 59V	TL/TT
1580	06	120/70 R	17 58V	TL/TT
183	91	120/70 R	19 60V	TL/TT



160/60 R 17 69H

170/60 R 17 72V

180/55 R 17 73V TL/TT

07662

58466



## MICHELIN ANAKEE ADVENTURE TIRE TREAD

Michelin Bridge Block Technology introduced on Michelin Anakee Wild tires combined with Michelin 2CT+ Technology in the rear tire provides a new level of on-road stability.



The fully grooved (no central rib) geometric tread pattern is designed to deliver uncompromising traction on- and off-road.

# MICHELIN ADVENTURE TOURING TIRES

	USAGE	
Michelin Tire	ON-ROAD	OFF-ROAD
Michelin Anakee Wild	50%	50%
Michelin Anakee Adventure	80%	20%
Michelin Anakee Road	90%	10%
Michelin Road 6	100%	_

DEALER:



